

BenchTOF

High-performance time-of-flight mass spectrometry for gas chromatography











BenchTOF

The BenchTOF™ range of time-of-flight mass spectrometers connect to any GC and offer major sensitivity and productivity advantages for a broad range of GC-MS applications.

Designed from first principles for optimum performance, and complemented by comprehensive and innovative software, BenchTOF instruments equip GC-MS laboratories to meet the demands of increasingly complex applications, and so significantly extend the range of services they offer.



BenchTOF-HD™

Ground-breaking analytical performance enhanced by the exceptional power and productivity of TOF-DS GC-MS software.

BenchTOF-Select™

BenchTOF-Select unites the power of BenchTOF-HD with Select-eV – Markes' revolutionary variable-energy ionisation technology.

High-definition mass spectrometry

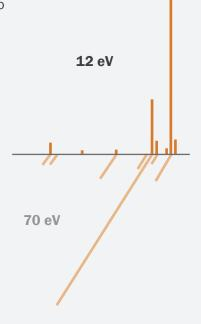
BenchTOF offers a unique and synergistic combination of attributes that deliver a powerful 'high-definition' MS solution for the most challenging GC applications:

- SIM-level sensitivity with full spectral information, delivering outstanding results for trace-level analysis of targets and unknowns.
- Reference-quality spectra simplify component identification by enabling reliable searching against large commercial libraries such as NIST.
- Long-term stability of analyte response, and a greatly reduced need for cleaning or maintenance, optimise uptime and productivity.
- High-speed spectral acquisition provides information-rich datasets for enhanced data-mining and compatibility with fast GC and GC×GC.
- Sub-unit mass resolution allows selective elimination of interferences, and enhanced detection of trace analytes in complex matrices.

The high-definition analytical performance of BenchTOF is now matched by the elegance and ingenuity of **TOF-DS control software** – including the innovative **ChromCompare module** – and by the option of ground-breaking **Select-eV ion-source technology**.

Variable-energy ionisation technology

Select-eV delivers the ability to switch between conventional 70 eV ionisation and lower, softer energies without losing sensitivity, and without the need for reagent gases or source exchange.





Revolutionise your analysis

The impressive sensitivity, speed and spectral integrity of BenchTOF has enabled us to address research questions that literally 'escaped' our previous set-up ""

Dr Carsten Müller School of Biosciences, Cardiff University, UK

Innovative technology, elegant design

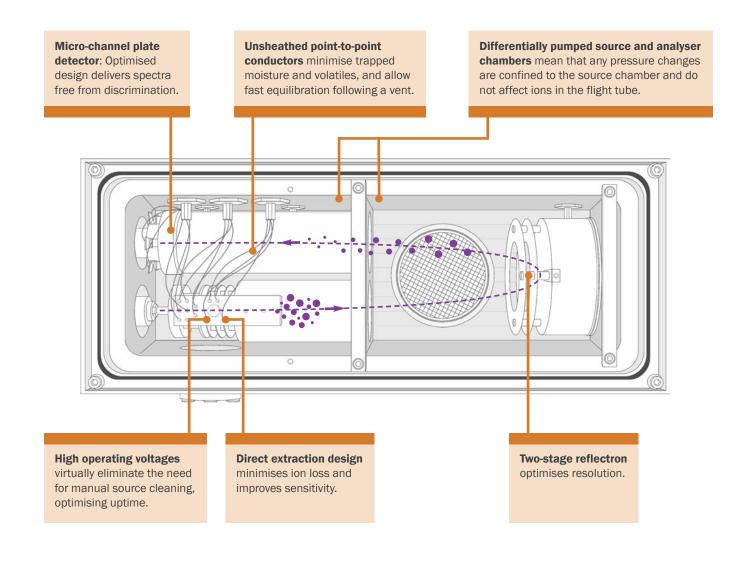
BenchTOF is engineered from first principles, to provide reliable detection and outstanding analytical performance for all major models of GC.

Systems are rugged, requiring minimal intervention for routine applications, but at the same time offering expert users the performance and flexibility required for specialist research work.

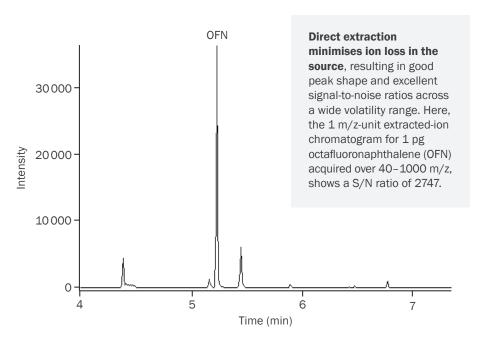
A research-grade turbo-pump (three-way, split-flow) allows you to be back up and running within as little as 30 minutes after venting, while the absence of polymers from the vacuum housing minimises organic chemical background noise.

A high-temperature model (with maximum temperatures of 400°C in the source and 450°C in the transfer line) further improves performance for analysis of high-boilers.

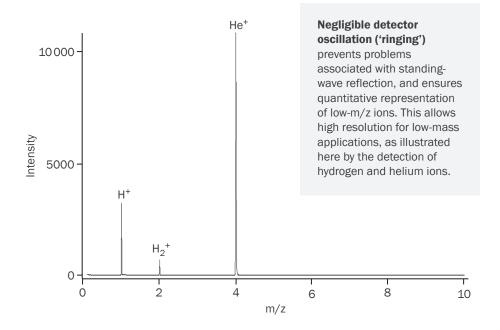
Designed from first principles for optimum performance



Direct extraction optimises sensitivity



High resolution at low mass









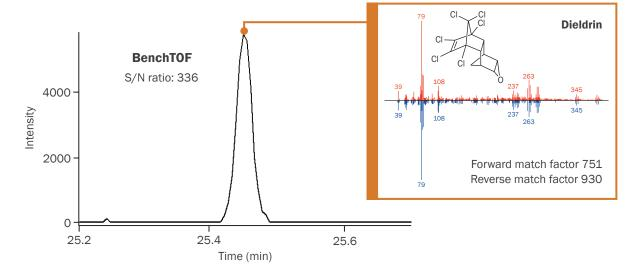
Exceptional sensitivity and spectral quality

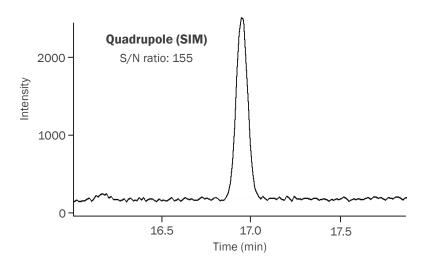
Innovative direct-extraction technology minimises ion loss by ejecting ions straight from the source and into the flight tube. This allows BenchTOF to acquire full-range spectra (1–1500 m/z) with **outstanding sensitivity** – comparable or better than those obtained using a traditional quadrupole MS in selected ion monitoring (SIM) mode.

The **reference-quality 70 eV spectra** produced by BenchTOF show none of the bias (discrimination) against high (or low) masses exhibited by other TOF designs. This enables automated peak matching against standard commercial libraries, such as NIST and Wiley, or against custom libraries of quadrupole spectra built up over many years.

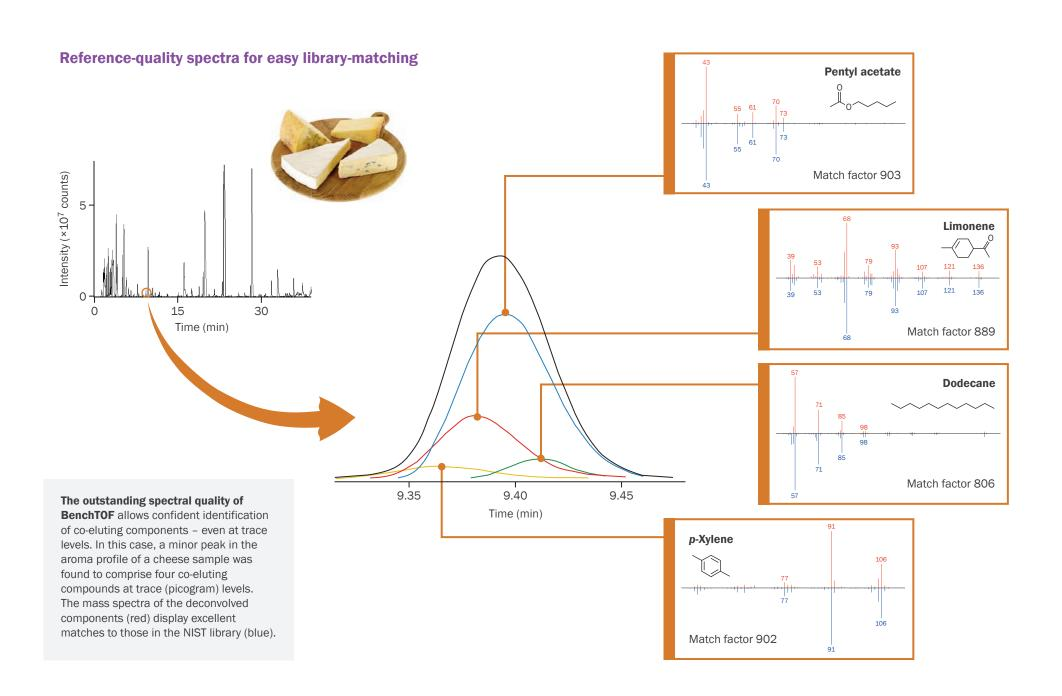
This powerful combination of sensitivity and spectral quality allows BenchTOF users to confirm the identity of trace target compounds and unknowns in a single analysis, thus optimising laboratory efficiency.

Sensitivity comparison for dieldrin





A typical example of the full-spectral sensitivity of BenchTOF, compared with that of a quadrupole operating in SIM mode, evaluated here for the pesticide dieldrin (20 pg on-column). The quality of the spectrum produced by BenchTOF (red) is illustrated by the excellent match factors against the spectrum in the NIST library (blue).

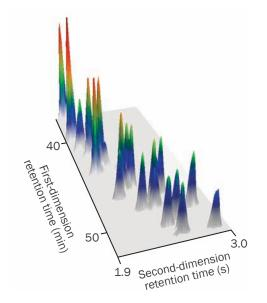


Ultimate performance and productivity

As well as enabling simultaneous analysis of trace target compounds and unknowns, the **high sensitivity** of BenchTOF allows laboratory workflow to be vastly improved. Smaller sample sizes (and more dilute samples) enhance laboratory productivity and reduce turnaround times by simplifying sample preparation and minimising routine maintenance requirements.

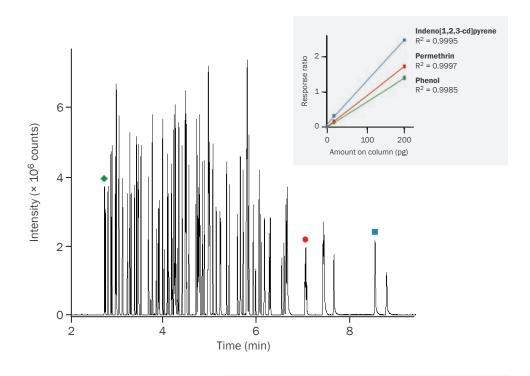
The inherent speed of BenchTOF (10 000 full spectra per second) also allows coupling to fast GC and GC×GC – meaning that complex samples can be analysed in minutes rather than hours.

The speed of BenchTOF enables GC×GC...



The high spectral acquisition rate of BenchTOF results in excellent peak shape and peak-to-peak resolution for challenging GC×GC analyses, such as this set of dichloroto heptachlorobiphenyls.

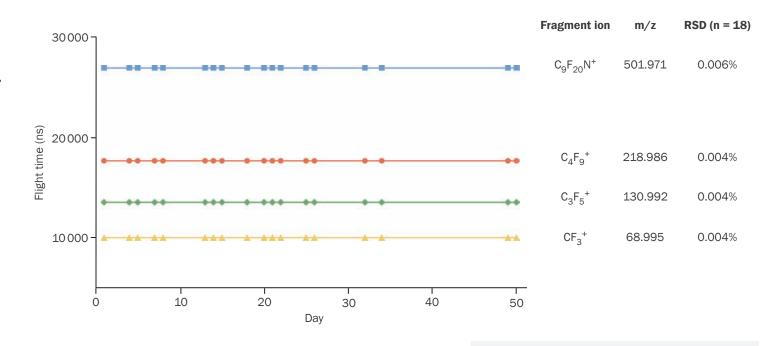
...and fast chromatographic analysis

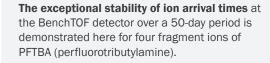


This 95-component mix of environmental contaminants and pesticides (20 pg on-column) was analysed in less than 10 minutes using BenchTOF. The inset demonstrates that excellent linearity was obtained across the analyte range. The mean signal-to-noise ratio for all 95 compounds in the 20 pg standard was 2252 and in the associated 2 pg standard was 719.

Long-term mass stability enhances productivity

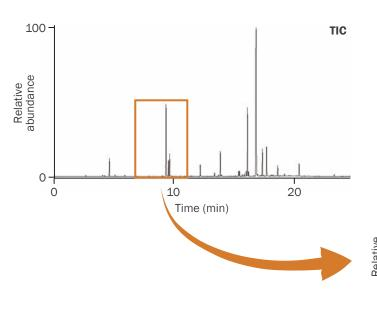
Innovative engineering makes
BenchTOF uniquely stable, with an
exceptional duty cycle. This means
reliable performance for weeks or
even months, optimising uptime
and sample throughput.





Selectivity and enhanced data confidence

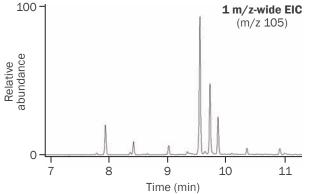
Removing interferences enhances trace-level detection



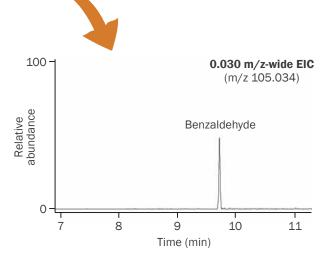
Sub-unit mass resolution enables BenchTOF to deliver enhanced selectivity.

By allowing selective elimination of matrix interferences, sub-unit mass resolution dramatically improves signal-to-noise ratios, enabling unambiguous detection of trace target compounds in complex matrices.





Sub-amu selectivity can eliminate matrix interferences, allowing precise identification of target compounds, as illustrated here for the emission profile of plastics used in a car stereo.



Revolutionise your analysis with Select-eV®

The capability of BenchTOF is further extended by Select-eV – ground-breaking ion-source technology that allows the energy of electron ionisation to be varied without loss of sensitivity.

Electron ionisation energies can be changed on a sliding scale, anywhere from the 70 eV used conventionally down to 10 eV, within a single automated sequence, and without the hassle and expense associated with other soft ionisation techniques.

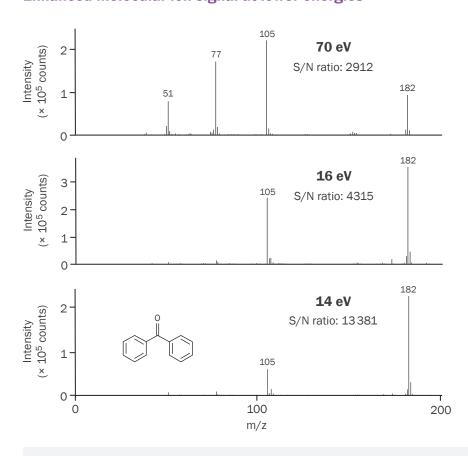
Select-eV is available as an upgrade for BenchTOF-HD, and is integrated as standard in BenchTOF-Select.

Differentiate your laboratory with Select-eV.



Revolutionary BenchTOF-Select ion source incorporating Select-eV technology.

Enhanced molecular ion signal at lower energies

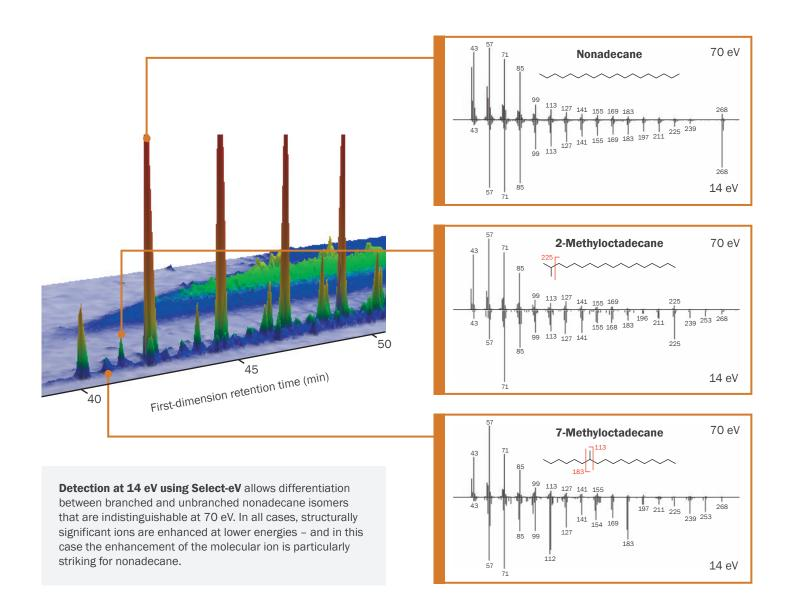


The ability of Select-eV to enhance the molecular ion stands out in this set of spectra for benzophenone (MW 182). Note the enhancement of sensitivity at lower ionisation energies, and the ability to optimise intensities of fragment or molecular ions by a slight change in the energy used for soft ionisation.

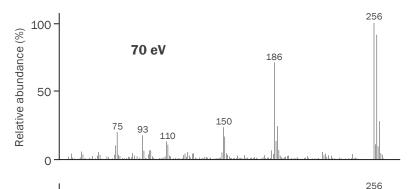
An extra dimension of confidence in component identification

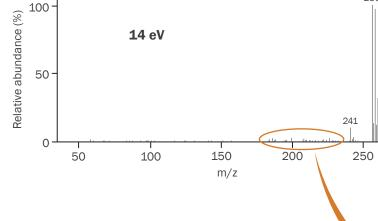
Select-eV results in a degree of fragmentation even at the lowest energies, aiding compound identification.

This is particularly useful for challenging forensic and petrochemical applications, which require accurate distinction between similar species such as hydrocarbon isomers.



Enhanced selectivity with Select-eV





The speed and sub-amu selectivity offered by every BenchTOF is complemented by the ability of Select-eV to detect and visualise co-eluting components. In this GC×GC analysis of PCB-29, the complexity of the 70 eV spectrum makes it difficult to visualise minor impurities. The reduced fragmentation at 14 eV makes it easy to detect and deconvolve these components.

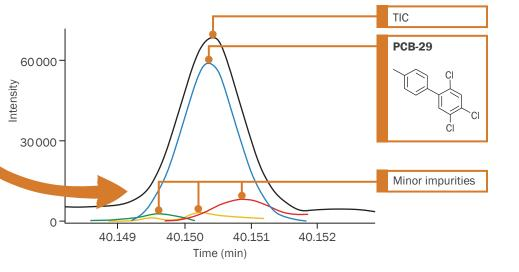
Convenient soft ionisation

Select-eV is more economical and easier to run than other soft ionisation techniques for GC-MS, because it doesn't demand reagent gases, pressurisation of the ion source, or changes to the hardware setup.



The required ionisation energy is simply selected as part of the GC-MS method, allowing the construction of an automated sequence of runs at different energies.

Another advantage of Select-eV is that spectra are **consistent and repeatable** at any given ionisation energy. This allows searchable libraries of reference spectra to be built up for each ionisation energy of interest, aiding rapid and reliable structural elucidation of the most challenging analytes.

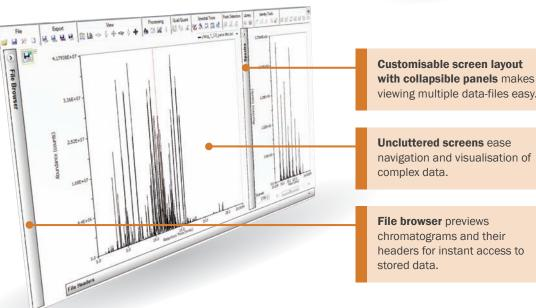


TOF-DS – Innovative software for BenchTOF

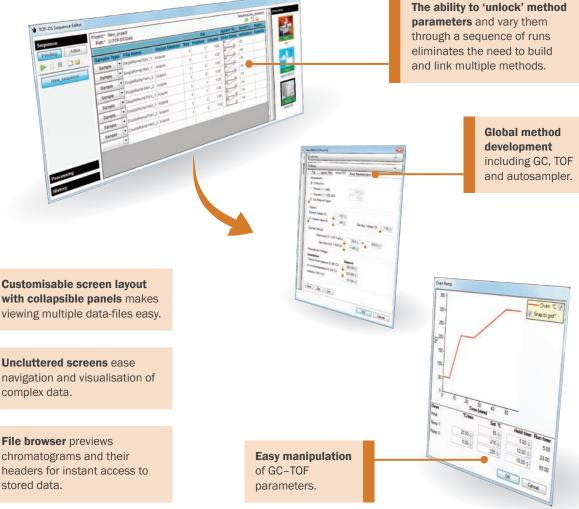
TOF-DS™ software has been developed to optimise GC-MS productivity and complement the power and flexibility of BenchTOF. In one intuitive package, it offers full system control, combined with comprehensive qualitative and quantitative analysis, plus a suite of innovative productivity enhancements.

The labour-saving functionality of TOF-DS allows the analyst to speed up method development, streamline routine operation and carry out advanced data-mining of complex chromatograms – both post-run and in real-time.

Elegant and dynamic user interface



Intuitive method development



The sophisticated data-mining capabilities of TOF-DS software perfectly complement the speed and quality of spectra generated by BenchTOF.

Programmed from the ground up for uniquely powerful processing



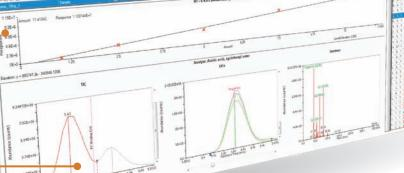
Auto-propagating peak tables show identifications based on customisable target libraries or full commercial libraries.

Real-time capability

The advanced data-mining functions of TOF-DS are also available in real-time – aiding on-the-fly method development and speeding up the review of urgent samples.

Advanced spectral deconvolution accurately detects and defines co-eluting and hidden compounds.

Fast qual-to-quant workflow uses reliable quant ions generated by deconvolution.



Dynamic baseline compensation

is uniquely effective at eliminating chromatographic interferences such

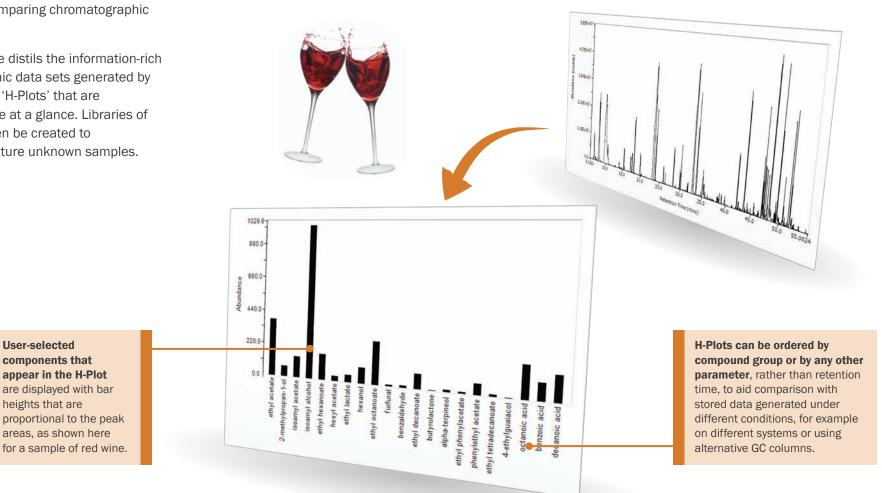
as column bleed without compromising peak-related information. This optimises spectral purity and compound identification.

Sample screening made easy with ChromCompare®

Integral to TOF-DS is ChromCompare an innovative module that saves time and effort when comparing chromatographic profiles.

ChromCompare distils the information-rich chromatographic data sets generated by BenchTOF into 'H-Plots' that are understandable at a glance. Libraries of H-Plots can then be created to characterise future unknown samples.

Rapid and reliable extraction of peak abundance data

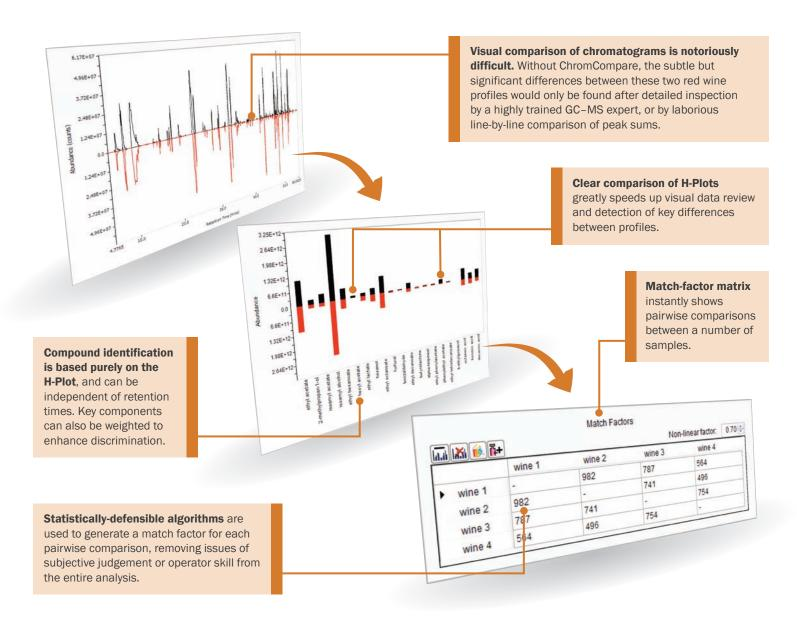


ChromCompare improves productivity and data confidence, both when comparing GC-MS profiles and when screening large numbers of chromatograms for target compounds.

Fast and accurate screening of thousands of datafiles is further helped by the ability to average and store multiple H-Plots as a single entry – for example, to account for natural variation across a large number of control samples.

In addition, the ability to apply weighting to trace-level components known to have a disproportionate impact on product quality is of particular value for aroma and fragrance profiling.

Simple and objective comparative analysis



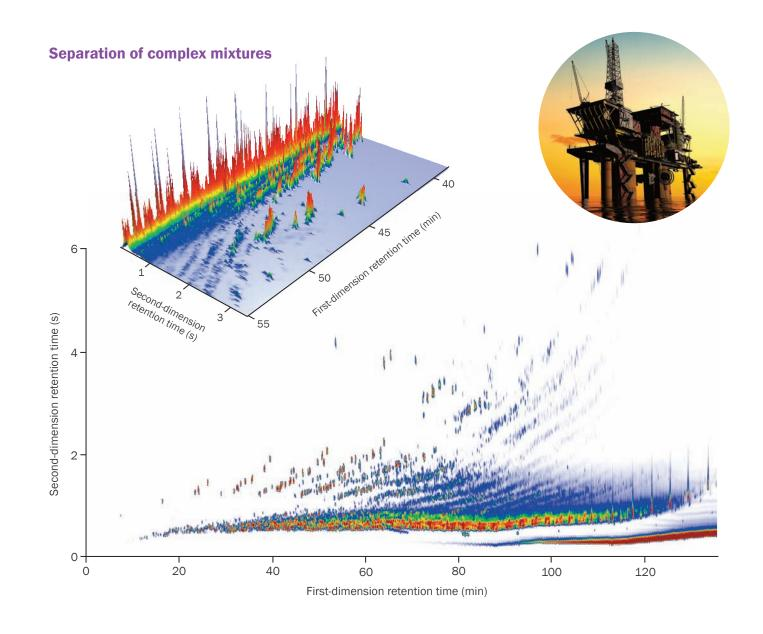
Outstanding analytical power for demanding applications

BenchTOF is fundamentally versatile, offering an unbeatable combination of innovative hardware and intelligent software design to streamline and enhance the capability and throughput of your GC-MS laboratory.

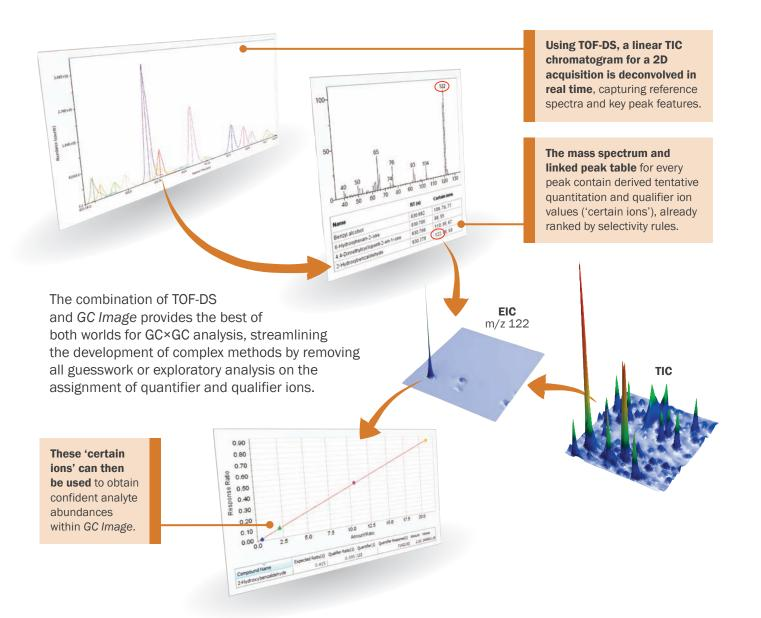
In particular, BenchTOF is compatible with the latest advances in two-dimensional chromatography, including thermally- and flow-modulated technology.

The separating power of GC×GC,

combined with the speed, sensitivity and spectral excellence of BenchTOF, allows the detection and identification of the most challenging compounds in the most complex matrices, as illustrated here for diesel. The structured ordering and excellent peak shape allow identification of all chemical classes in a single run.



TOF-DS: High-productivity workflow for quantitative GC×GC-TOF MS



Markes International

Leaders in instrumentation for trace organic analysis

BenchTOF-HD and BenchTOF-Select are examples of exceptional instrumentation developed by Markes International.

With centres in the UK, US and Germany, Markes manufactures a range of innovative and laboursaving instruments for extraction, pre-concentration and analysis of trace organic chemicals. These include the world's leading brand of thermal desorption systems, BenchTOF technology, and a range of complementary software platforms for optimising GC-MS data analysis.





Markes International Ltd

Gwaun Elai Medi-Science Campus Llantrisant RCT, CF72 8XL UK

T: +44 (0)1443 230935 **F:** +44 (0)1443 231531 **E:** enquiries@markes.com **W:** www.markes.com

Markes International, Inc.

11126-D Kenwood Road Cincinnati Ohio 45242 USA

T: 866-483-5684 (toll-free) **F:** 513-745-0741 **E:** enquiries@markes.com **W:** www.markes.com

Markes International GmbH

Schleussnerstrasse 42 D-63263 Neu-Isenburg Frankfurt Germany

T: +49 (0)6102 8825569 **F:** +49 (0)6102 8825583 **E:** enquiries@markes.com **W:** www.markes.com

